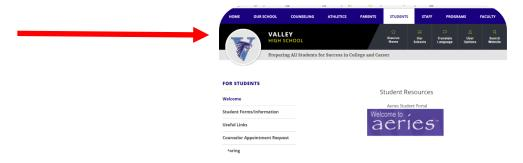
Valley High School

On-line Course Selection Steps

- 1. Log-on to Valley High School Website (http://www.sausd.us/valley)
- 2. Go to the "Student" tab and select "On-line Course Registration"



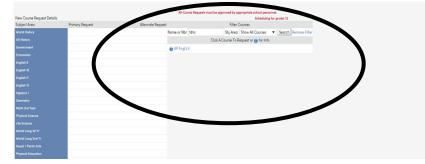
3. Read information and then scroll to link to Aeries account to begin registering



5. Hover over *Student Info* and select **Course Request Entry**

Profile Welcome to the Aeries Partial for Jesua New Demographics ^ Contracts new look! Classes as been working to bring beauty and enhanced usability to our course Requests ur of what's new in the updated Aeries user interface! Course Requests Tour the New Student Profile Page Tour the New Student Profile Page	Home	Student Info	Attendance	Grades	Test Scores	Change Student	
Contacts Contacts Pew look Classes Course Requests Course Request Course Request		Profile				Welcome to the Aeries Portal for Jesus	
Closes as been working to bring beauty and enhanced usability to our Course Requests ur of what's new in the updated Aeries user interface! Course Requests Entry Tour the New Student Profile Page	New	Demographic					
Course Requests Entry Tour the New Student Profile Page		Contacts		new loo	kl		
Course Requests Entry Tour the New Student Profile Page		Classes		as beer	n working to b	ing beauty and enhanced usability to our	
Course Requests Entry Tour the New Student Profile Page	l ∎i	Course Reque	sto	our of w	hat's new in th	e updated Aeries user interface!	
Individualized Academic Plan		Course Reque	sts Entry	To	ur the New St	udent Profile Page	
		Individualized	Academic Plan	-			

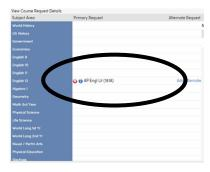
5. Find the *Filter Courses* area on right side of page to search for the courses you want to request:



- You can search for your courses by Name, Course Number or Subject Area
- The course(s) will appear below, click on title of the course (ex: Algebra II (440A) as shown above)
- Press OK to add to your course selections

eportal.sausd.us says:		х
Request AP Engl Lit?		
	ОК	Cancel

- Your course will appear on left side under Primary Request



View Course Request Details

- 6. Repeat steps above to add a minimum of 6 courses
 - Refer to Planning Guide for assistance in selecting your courses

- If you are choosing an Alternate Course (ex: VAPA elective courses, Journalism, Yearbook),

click on Add Alternate link and then search for alternate course

7. Review your selections to ensure you have a minimum of 6 courses PLUS seminar which has been pre-loaded for you

Example of successful Course Request Entry

Subject Area	Primary Request	Alternate Request
World History		1
US History		
Government		
Economics	 	Add Alternate Add Alternate
English 9		
English 10		
English 11		
English 12	😮 🍞 AP Engl Lit (181A)	Add Alternate
Algebra 1		
Geometry		
Math 3rd Year	😮 😗 Prob & Stats (451A)	Add Alternate
Physical Science	😳 😗 AP Chem (681A)	Add Alternate
Life Science		
World Long 1st Yr		
World Long 2nd Yr		
Visual / Perfm Arts	😮 🍞 Ceramics I (320U)	Add Alternate
Physical Education		
Dectives		

Notes:

-If you make a mistake, click on this symbol to delete a course

-The following courses are semester course be sure to choose both when registering:

- Marine Biology/Environmental Field Study
- Psychology/Sociology